

FITTING KIT PART# 298184

### NUDGE BAR BRACKET FOR MAZDA BT50 2021+

### **Before Installation**

- Please read these instructions carefully prior to installation
- Check the contents of this kit before commencing fitment and report any discrepancies
- Place these instructions in the vehicle's glove box after installation is complete

### Care and Cleaning

- Mild soap may be used also to clean the product.
- Please periodically check and retighten all the hardware

## Part List

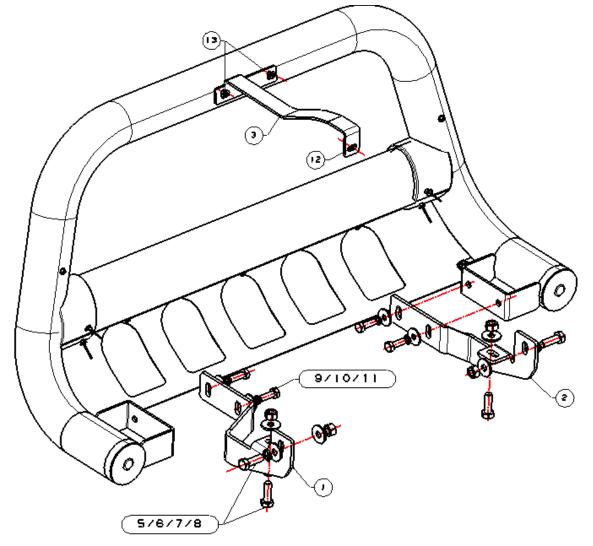
NO.	QTY	PIC	NO.	QTY	PIC
1	1	bracket(L)	2	1	bracket(R)
3	1	mount bracket	4	1	Allen Wrench S=4
5	4	hex bolt M12_35	6	8	Large Washer D12
7	4	Split lock washer D12	8	4	Hex nut M12
9	4	hex bolt M10_30	10	4	Large Washer D10

Page 1 of 5

INSTALLATION INSTRUCTIONS											
11)	4		(2)	1							
		Split lock washer D10			Large Washer D8						
13	2										
		hexagon screw assembly M6									


## Installation Steps

### **INSTALLING PICTURE:**




## Step 1:


Install the bracket 12 as following picture shows. (Left and right are symmetrical)



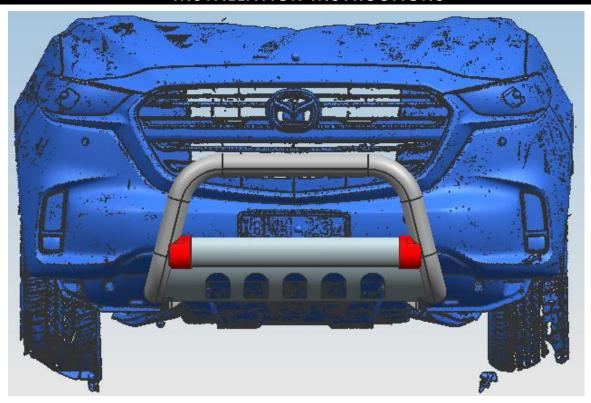
# Step 2:

Install the bracket 3 as following picture shows.





The final image is shown below:



## NOTE

Any damages and losses caused by improper installation and application may void your warranty

